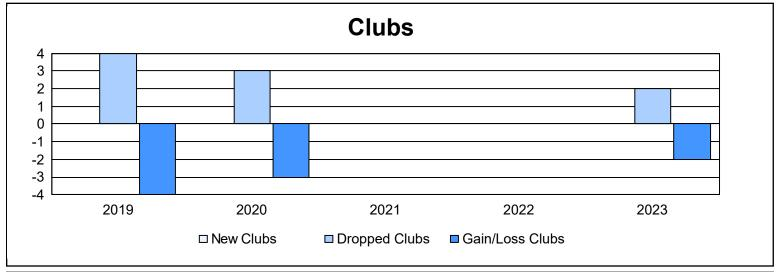
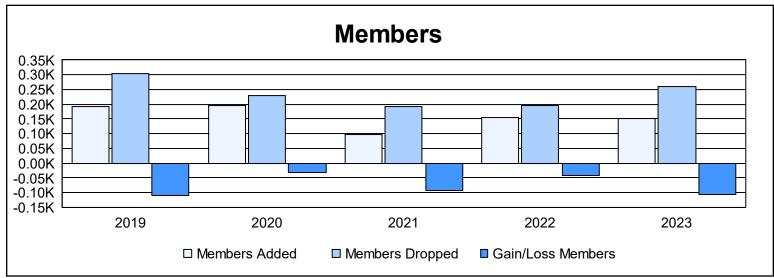
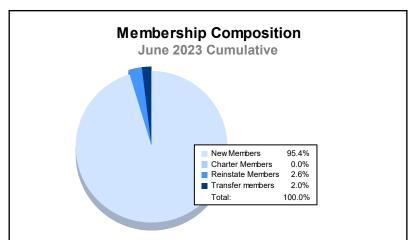
District 335 A

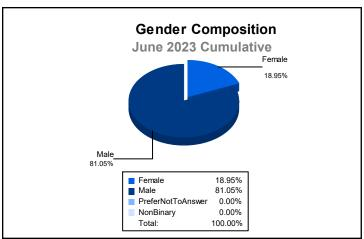
As of June 2023 Cumulative

Year	New Clubs	Dropped Clubs	Gain/ Loss Clubs	New Members	Charter Members	Reinstate Members	Transfer Members	Total Member Added	Total Members Dropped	Gain/ Loss Members
2018-2019	0	4	-4	161	0	7	25	193	304	-111
2019-2020	0	3	-3	189	0	7	1	197	229	-32
2020-2021	0	0	0	90	2	3	3	98	192	-94
2021-2022	0	0	0	145	2	6	2	155	196	-41
2022-2023	0	2	-2	144	0	4	3	151	259	-108
Average	0	2	-2	146	1	5	7	159	236	-77









MBR0065 Page 2 of 2 10/6/2023 2:52:36PM